EVERGREEN™ NEXGEN-HYBRID™ WOOD BURNING STOVE





NEW DESIGN, LOWER EMISSIONS, HIGHER EFFICIENCY

The newly designed mid-sized Evergreen NexGen-Hybrid[™] Wood Stove hits the mark on performance, function and design. NexGen-Hybrid[™] wood stoves are the cleanest burning, most efficient wood stoves available today!

These are not your typical catalytic wood stoves. NexGen-Hybrid™ is a combination of the two greatest wood burning technologies we've ever created: Our patented, award-winning Hybrid-Fyre® technology and our high performance NexGen-Fyre™ technology. This advanced system drafts and operates like a super clean non-catalytic stove, while burning less wood to generate a greater heat output like a catalytic stove. The results are lower emissions, higher efficiencies, and longer burn times.



EVERGREEN™ NEXGEN-HYBRID™ STOVE

SPECIFICATIONS

5/16" to 3/16" Steel Plate 1.2 Grams Per Hour Construction: **Emissions:** Efficiency**: 77.3% HHV (High Heat Value) Heating Capacity*: Up to 2,000 Square Feet 183 sq. in (16-7/8"W x 10-7/8"T) BTU Range Cord Wood: 12,772 to 70,720 BTUs Per Hour** Glass Area:

Maximum Burn Time: Up to 10 Hours BTU Range Crib Wood: 10,768 to 37,113 BTUs Per Hour Firebox Size: 2.18 Cubic Feet Real World BTUs: EPA tests to determine BTU output are achieved with a single load of wood at each burn rate. At home, you 20-1/2"

Maximum Log Size: are likely to add more wood to your insert to maintain your desired comfort level. By the simple process of loading your fireplace insert with **Bypass Damper:** Yes additional wood, you could achieve up to a 20% higher heat output Weight: Legs: 505 lbs, Pedestal: 530 lbs

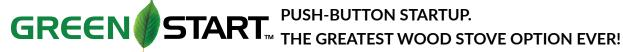
than established during EPA testing. * Heating capacity may vary depending on degree of home insulation, floor plan and ambient temperature zone of the area you live.

OPTIONS

400 CFM Convection Fan

Outside Air Kit

• GREEN START. Igniter

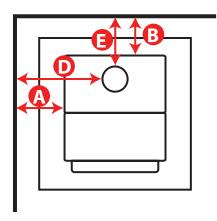


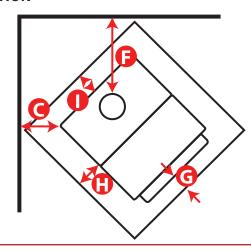
PUSH-BUTTON STARTUP.



With a push of the GreenStart[®] button, super-heated air (1400°F) starts your Evergreen NexGen-Hybrid™ in a New York minute. You can also use the Green-Start[®] Igniter when adding new wood or refreshing your fire after an overnight burn. Your fireplace door stays closed during startups; no more smoky starts, no more slow starts. Anyone can do it!

CLEARANCES & HEARTH PROTECTION





	Single Wall Connector	Double Wall Connector
Α	12"	11"
В	19"	11"
С	11-5/8"	4"
D	22-1/2"	21"
Е	21"	12-1/2"
F	21″	13-1/2″
G	16" USA, 18" CAN	16" USA, 18" CAN
Н	6" USA, 8" CAN	6" USA, 8" CAN
I	6" USA, 8"CAN	6" USA, 8"CAN

© 2024 T. I. 98801109

^{**}This model was tested for efficiency using method B415.1-10.